\
 \
 \
 \
 \
 \
 \
 \
 \
 \
 \
 \
 \
 \
 \
 \
 \
 \
 \
 \
 \
 \
 \
 \
 \
 \
 \
 \
 \
 \
 \
 \
 \
 \
 \
 \
 \
 \
 \
 \
 \
 \
 \
 \
 \
 \
 \
 \
 \
 \
 \
 \
 \
 \
 \
 \
 \
 \
 \
 \
 \
 \
 \
 \
 \
 \
 \
 \
 \
 \
 \
 \
 \
 \
 \
 \
 \
 \
 \
 \
 \
 \
 \
 \
 \
 \
 \
 \
 \
 \
 \
 \
 \
 \
 \
 \
 \
 \
 \
 \
 \
 \
 \
 \
 \
 \
 \
 \
 \
 \
 \
 \
 \
 \
 \
 \
 \
 \
 \

COMPASS

August 2022

//////

Roseland Market Insights

# Roseland

AUGUST 2022

UNDER CONTRACT

10 Total Properties \$660K \$687K Median Average Price Price

67% Increase From Aug 2021

-2% Decrease From Aug 2021

Increase From Aug 2021

19%

Properties -33%

12

Total

Decrease From Aug 2021 Aug 2021

2% Increase From

## **Property Statistics**

		Aug 2022	Aug 2021	% Change
Overall	AVERAGE DOM	18	21	-14%
	% OF ASKING PRICE	103%	103%	
	AVERAGE SOLD PRICE	\$681,958	\$655,658	4.0%
	# OF CONTRACTS	10	6	66.7%
	NEW LISTINGS	7	9	-22%
Houses	AVERAGE DOM	17	15	13%
	% OF ASKING PRICE	102%	105%	
	AVERAGE SOLD PRICE	\$747,625	\$747,278	0%
	# OF CONTRACTS	7	5	40%
	NEW LISTINGS	5	6	-17%
Condo/Co-op/TH	AVERAGE DOM	20	27	-26%
	% OF ASKING PRICE	105%	102%	
	AVERAGE SOLD PRICE	\$550,625	\$564,038	-2%
	# OF CONTRACTS	3	1	200%
	NEW LISTINGS	2	3	-33%

UNITS SOLD

\$681K Average

Price

4%



Price

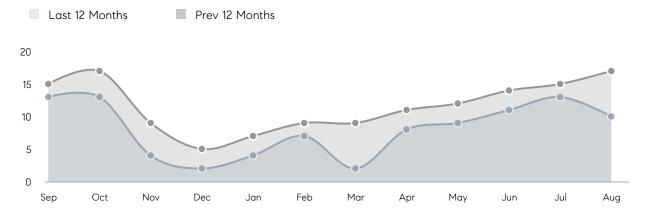
Increase From

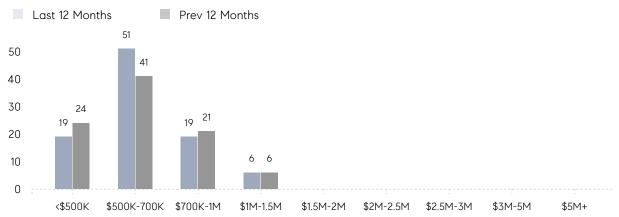
Aug 2021

# Roseland

#### AUGUST 2022

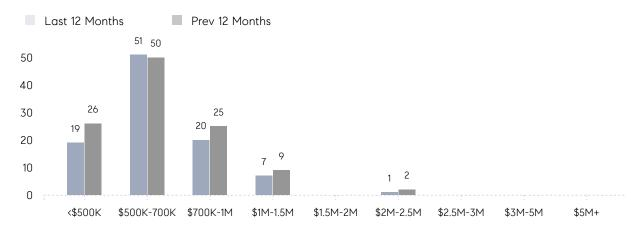
### Monthly Inventory





## Contracts By Price Range

### Listings By Price Range



COMPASS

 $\sim$   $\sim$   $\sim$   $\sim$   $\sim$ / / / / / / / //// | | | | | / ------

Compass makes no representations or warranties, express or implied, with respect to future market conditions or prices of residential product at the time the subject property or any competitive property is complete and ready for occupancy or with respect to any report, study, finding, recommendation or other information provided by Compass herein. Moreover, no warranty, express or implied, is made or should be assumed regarding the accuracy, adequacy, completeness, legality, reliability, merchantability or fitness for a particular purpose of any information, in part or whole, contained herein. All material is presented with the understanding that Compass shall not be deemed to provide legal, accounting or other professional services. This is not intended to solicit the purchase or sale of any property. Any and all such warranties are hereby expressly disclaimed. Equal Housing Opportunity.

© Compass. All Rights Reserved. This information may not be copied, used or distributed without Compass' consent.